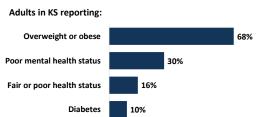


Medicaid and the Children's Health Insurance Program (CHIP) provide health and long-term care coverage to more than 416,000 low-income children, pregnant women, adults, seniors, and people with disabilities in Kansas. Medicaid is a major source of funding for safety-net hospitals and nursing homes. Federal policy proposals could fundamentally change the scope and financing of the program.











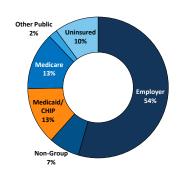


Opioid Deaths HIV Diagnoses

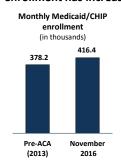
Per 100,000 population in 2014

How has Medicaid affected coverage and access?

In 2015, 13% of people in KS were covered by Medicaid/CHIP.



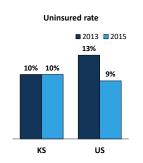
Since implementation of the Affordable Care Act (ACA), Medicaid/ CHIP enrollment has increased in KS.



Did KS expand Medicaid through the ACA?

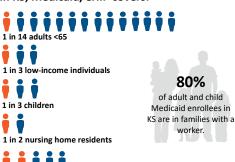


The uninsured rate in KS has remained flat.

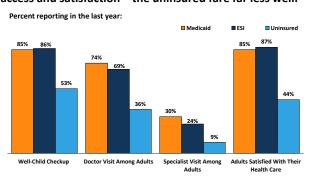


In KS, Medicaid/CHIP covers:

2 in 5 people with disabilities



Nationally, Medicaid is comparable to private insurance for access and satisfaction - the uninsured fare far less well.



Medicaid coverage contributes to positive outcomes:

- · Declines in infant and child mortality rates
- · Long-term health and educational gains for children
- · Improvements in health and financial security


And...

>85%

of the public would enroll themselves or a child in Medicaid if uninsured.

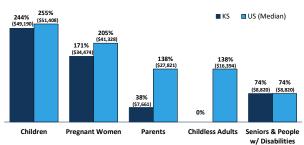
How does Medicaid work and who is eligible?

Each Medicaid program is unique:



Medicaid/CHIP eligibility levels are highest for children and pregnant women.

Eligibility Level as a Percent of FPL, as of January 1, 2017



w/ Disabilities
Eligibility levels are based on the FPL for a family of three for children, pregnant women, and parents, and for an individual for
childless adults and seniors & people w/ disabilities. Seniors & people w/ disabilities eligibility may include an asset limit.

How are Medicaid funds spent and how is the program financed?

Medicaid plays a key role in the U.S. health care system, accounting for:

\$1 in \$6 dollars spent overall in the health care system

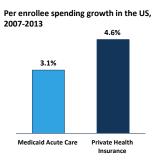
* 0 0 | * 0 0 | * 0 0

More than \$1 in \$3 dollars provided to safety-net hospitals and health centers

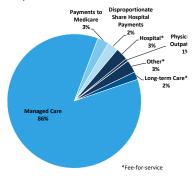
* 0 0 * 0 0

\$1 in \$2 dollars spent on long-term care

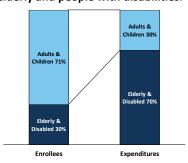
On a per enrollee basis, Medicaid spending growth is slower than private health care spending, in part due to lower provider payments.



In FY 2015, Medicaid spending in KS was \$3.0 billion.



In 2011, most Medicaid beneficiaries in KS were children and adults, but most spending was for the elderly and people with disabilities.



Federal funding to states is guaranteed with no cap and fluctuates depending on program needs.

In KS the federal share (FMAP) is 56.2%. For every \$1 spent by the state, the Federal government matches \$1.28.

Expansion states receive an increased FMAP for the expansion population. KS did not expand Medicaid and did not receive additional federal funds.



0.78

is the Medicaid-to-Medicare physician fee ratio in KS.

53%

of long-term care spending in KS is for home and community-based care.

95%

of beneficiaries in KS are in managed care plans.

68,400

Medicare beneficiaries (16%) in KS rely on Medicaid for assistance with Medicare premiums and cost-sharing and services not covered by Medicare, particularly long-term care.

41%

of Medicaid spending in KS is for Medicare beneficiaries.

21%

of state general fund spending in KS is for Medicaid.

46%

of all federal funds received by KS is for Medicaid.

What are the implications of reduced federal financing in a Medicaid block grant or a per capita cap?

Congress may soon debate proposals to reduce federal Medicaid funding through ACA repeal and federal caps.

The March 2016 Budget Resolution would reduce federal Medicaid spending by **41%** nationally over the 2017-2026 period.

Total reduction in federal funds: \$2.1 trillion













The impact of a block grant or per capita cap will depend on funding levels, but could include:



Increases in the number of uninsured



Reduced access and service utilization, decreased provider revenues (to hospitals, nursing homes, etc.), and increased uncompensated care costs

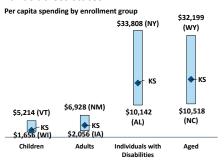


Increased pressure on state budgets



Decreased economic activity

A per capita cap could lock in historical state differences or redistribute federal funds across states.



The Henry J. Kaiser Family Foundation Headquarters: 2400 Sand Hill Road, Menlo Park, CA 94025 | Phone 650-854-9400 Washington Offices and Barbara Jordan Conference Center: 1330 G Street, NW, Washington, DC 20005 | Phone 202-347-5270

www.kff.org | Email Alerts: kff.org/email | facebook.com/KaiserFamilyFoundation | twitter.com/KaiserFamFound

Filling the need for trusted information on national health issues, the Kaiser Family Foundation is a nonprofit organization based in Menlo Park, California.